Native Plantings 101: Getting Started

Mel Asher, M.S. Derby Canyon Natives, Inc Peshastin, Washington



Overview

- What are natives, and why should we consider planting them?
- Selection plants for your native garden
 - Example plant lists for two sites within the Wenatchee Valley
- Seeding/planting
- Maintaining native plants



What are Native Plants?

• A plant that is a part of the balance of nature that has developed over hundreds or thousands of years in a particular region...



Why Should We Plant Natives in Our Landscape?

- Correctly sited native plants are adapted to our climate, which can lead to less watering and maintenance
- When gardeners use native plants, they can have beautiful landscapes --- and play a vital role in protecting biodiversity.



Native Plant Selection – General Ideas

- Plant selection depends on the following:
 - Location, and how much you want to water
 - Sun exposure
 - Soils
 - Goals for your landscape
- Stagger blooms across the season, for both interest and pollinators
 - The majority of natives bloom in the spring, so take care to include summer and fall bloomers
- Go with diversity!



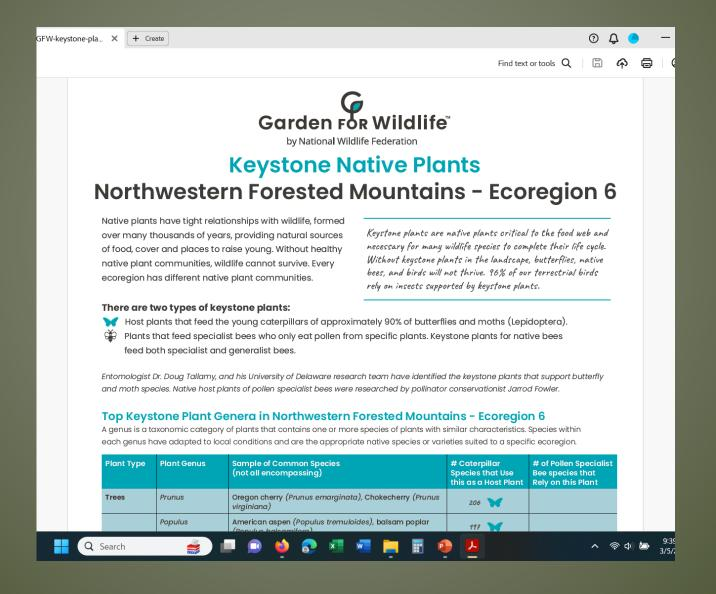
www.derbycanyonnatives.com

O A https://derbycanyonnatives.com/plants/wildflowers/									
oy Ca M mail.google 🖒 Dashboard · My AcuRite 💿 TRM Seed Zone Map 🎆 Secure Access Washin 🍃 Propagation Protocol 💿 Burke Hei									
[
	Names	Height	Flower Color	Bloom Time	Exposure	Drought- Tolerant	Comment	Container Sizes	
	Achillea millefolium yarrow	12-24"	white	May-August	S, PS	x	Long-blooming, easy perennial, attractive to butterflies and seed-eating birds	3"	
	Agastache rupestris sunset hyssop	18-30""	pink/orange	late June- Sep	S	x	Finely textured foliage, fragrant. Hummingbirds love it. Southwest native.	3"	
	Allium cernuum nodding onion	15-20"	pink (white)	May-June	S	x	Bell-shaped flowers in nodding clusters, grows in expanding clumps	3"	
	<u>Anaphalis</u> margaritacea pearly everlasting	18-24"	white	June-Aug	S	xx	White flower clusters, silvery leaves. Rhizomatous. Butterfly plant.	3"	
	Antennaria microphylla rosy pussytoes	6-12"	pink to rose	May-June	S	x	Forms wooly gray mats, with clustered flowers borne above.	3"	
	Apocynum androsaemifolium spreading dogbane	6-16"	pink	May-July	S, PSH	x	Spreading plant with long bloom time, masses of fragrant pink flowers, very butterfly attractive	3"	
	<u>Aquilegia formosa</u> red columbine	24-30"	red/yellow	May-July	PSH		Bi-colored flowers: sepals red, petals yellow. Prefers moist places.	3"	
	<u>Aruncus dioicus</u> goatsbeard	36-60"	white	May-June	SH, PSH		Tall perennial with attractive foliage and long white flower clusters, found in shady moist forests	3"	

www.derbycanyonnatives.com

	O A https://derbycanyonnatives.com/plants/for-birds-and-butterflies/									
erby	Ca 附 mail.google 🌔 Dashboard · My AcuRite 💈		in 🍠 Propagation Protocol 👳 Burke He							
	Nectar Plants for Butterflies									
	WILDFLOWERS									
	Botanical name	Common name	Butterflies attracted							
	Achillea millefolium	yarrow								
	Anaphalis margaritacea	pearly everlasting								
	Asclepias speciosa	showy milkweed								
	Aster spp.	asters	orange sulphur							
	Balsamorhiza sagittata	arrowleaf balsamroot								
	Heterotheca villosa	golden aster								
	Erigeron spp.	fleabanes								
	Eriogonum spp.	wild buckwheats	wood nymphs							
	Eriophyllum lanatum	Oregon sunshine								
	Gaillardia aristata	blanketflower								
	Ipomopsis aggregata	scarlet gilia								
	Lomatium spp.	desert parsleys	swallowtails							
	Lupinus spp.	lupines								
	Mimulus spp.	monkeyflowers								
	Monardella odoratissima	coyote mint								
	Penstemon spp.	penstemons	anise swallowtail							

https://www.nwf.org/Garden-for-Wildlife/About/Native-Plants/keystone-plants-by-ecoregion



Example Plant Palettes


- Two different sites
 - Low elevation, sunny (Wenatchee)
 - Upper Valley, part sun/part shade

• These plants are, from experience, easy to grow and generally available


- Trees
 - Douglas Maple



- Trees
 - Douglas Maple
- Large Shrubs
 - Scouler's Willow



- Trees
 - Douglas Maple
- Large Shrubs
 - Scouler's Willow
 - Serviceberry



15'-20' tall by 15' wide

- Trees
 - Douglas Maple
- Large Shrubs
 - Scouler's Willow
 - Serviceberry
 - Mock-orange




10' tall by 10' wide

- Trees
 - Douglas Maple
- Large Shrubs
 - Scouler's Willow
 - Serviceberry
 - Mock-orange
- Medium Sized Shrubs
 - Wax or Golden Currant




- Trees
 - Douglas Maple
- Large Shrubs
 - Scouler's Willow
 - Serviceberry
 - Hawthorne (not close to apple orchards)
- Medium Shrubs
 - Wax or Golden Currant
- Small Shrubs
 - Gray Rabbitbrush



• Trees

- Douglas Maple
- Large Shrubs
 - Scouler's Willow
 - Serviceberry
 - Hawthorne (not close to apple orchards)
- Medium Shrubs
 - Wax or Golden Currant
- Small Shrubs
 - Gray Rabbitbrush
 - Shrubby Cinquefoil




• Perennials

- Orange globemallow
- Blue flax
- Richardson's Penstemon
- Sunset Hyssop
- Snow Buckwheat
- Any other buckwheat
- Fleabane daisies
- Bunchgrasses
 - Bluebunch wheatgrass
 - Indian ricegrass



• Annuals

- Typically sown as seeds
- Important for early garden color and growth
 - Native annual sunflower
 - Ballhead gilia
 - Farewell-to-spring
 - Tickseed
 - Beeplants
- Groundcovers
 - Kinnickick



Questions on Low Elevation Plants??

• Trees

• Bigleaf Maple



30 - 75' tall by 50' wide


• Trees

- Bigleaf Maple
- Vine Maple



10 - 25' tall by 15-20' wide

- Trees
 - Bigleaf Maple
 - Vine Maple
- Large Shrubs
 - Scouler's Willow



- Trees
 - Bigleaf Maple
 - Vine Maple
- Large Shrubs
 - Scouler's Willow
 - Serviceberry




15'-20' tall by 15' wide

- Trees
 - Bigleaf Maple
 - Vine Maple
- Large Shrubs
 - Scouler's Willow
 - Serviceberry
 - Mock-orange



10' tall by 10' wide

- Trees
 - Bigleaf Maple
 - Vine Maple
- Large Shrubs
 - Scouler's Willow
 - Serviceberry
 - Mock-orange
 - Red-osier dogwood



8' tall by 6-8' wide

- Trees
 - Bigleaf Maple
 - Vine Maple
- Large Shrubs
 - Scouler's Willow
 - Serviceberry
 - Mock-orange
 - Red-Osier Dogwood
- Medium Shrubs
 - Golden or Red-flowering Currant



4-6' tall by 4-6' wide

- Trees
 - Bigleaf Maple
 - Vine Maple
- Large Shrubs
 - Scouler's Willow
 - Serviceberry
 - Mock-orange
 - Red-osier dogwood
- Medium Shrubs
 - Golden or Red-flowering Currant
 - Oceanspray



3-5' tall by 5' wide

• Trees

- Bigleaf Maple
- Vine Maple
- Large Shrubs
 - Scouler's Willow
 - Serviceberry
 - Mock-orange
 - Red-osier dogwood
- Medium Shrubs
 - Golden or Red-flowering
 Currant
 - Oceanspray
 - Highbush Cranberry



6-8' tall by 6-8' wide

- Trees
 - Bigleaf Maple
 - Vine Maple
- Large Shrubs
 - Scouler's Willow
 - Serviceberry
 - Mock-orange
 - Red-osier dogwood
- Medium Shrubs
 - Golden or Red-flowering Currant
 - Oceanspray
 - Highbush Cranberry
- Small Shrubs
 - Snowberry



3' tall; hedge-forming


• Perennials

- Penstemons
 - Venus, Chelan, Shrubby
- Buckwheats
 - Sulfur, creamy, strict
- Showy Fleabane
- Blanketflower
- Leafy-bract Aster
- Native grasses
 - Idaho fescue
 - Pinegrass



• Annuals

- Typically sown as seeds
- Important for early garden color and growth
 - Native annual sunflower
 - Ballhead gilia
 - Farewell-to-spring
 - Tickseed
 - Beeplants
- Groundcovers
 - Kinnickick
 - Wild strawberry



Questions on Upper Valley Plants??

Plant Materials

• Seeds

- Appropriate for larger scale projects (larger than a 5,000-s.f. backyard)
- Grasses can be easily seeded
- Forbs and shrub seeds often have dormancy issues that challenge use by layman

• Live Plants

- Appropriate for small to medium scale projects
- OR
- Species that are challenging to establish by seed, such as forbs and shrubs




Newly transplanted rosy pussytoes seedlings

Plant Materials

• Seeds

- Seeding requires substantial site preparation work, weed control, and lots of bare soil for good SEED-TO-SOIL CONTACT
- Live Plants
 - Need less site preparation and weed control and plants are larger and more competitive



How to Purchase Native Plants

Washington Native Plant Society https://www.wnps.org/native-gardening/sourcing



WASHINGTON NATIVE PLANT SOCIETY NATIVE PLANT & SEED SOURCES 2024

This information is provided as a resource by the Washington Native Plant Society and does not imply an endorsement. For more information, suggested additions, or data changes, please contact WNPS at 206-527-3210 or info@wnps.org. The contacts listed here are updated several times a year.

Specialty Nurseries Some of these growers, nurseries and seed suppliers deal mainly in native plants. Others stock mostly non-natives yet may also have a good selection of natives. Many specialize in plants for wetlands, alpine and rock gardens, or trees and shrubs. Some will harvest seed or grow plants under contract. Confirm before visiting. Many nurseries require an appointment and may not keep regular business hours.

Use Local Native Plants Definitions of native vary from one grower to the next and may include cultivated varieties of native species, as well as plants from hundreds of miles away. For restoration and native habitat projects, it is usually best to use genetically varied stock originating from the nearest available natural sites. Local nurseries do not necessarily rely on local sources, nor is it always practical. Ask where a nursery's propagation stock or plants come from before selecting plants for landscaping or restoration projects.

RETAIL NURSERIES (=WNPS member organization)**

B.C.'s Wild Heritage Plants

47330 Extrom Rd. Sardis, BC, Canada V2R 4V1 bcwildplants@gmail.com 604-858-5141 www.bcwildheritage.com

Biodiversity Nursery**

715A Larson St Friday Harbor, WA 88250 melisa.pinnow@gmail.com by appointment only see online form www.biodiversitynursery.com

Bosky Dell Natives

23311 SW Bosky Dell Ln. W. Lynn, OR 97068-9130 boskydellnatives@aol.com 503-638-5945 FAX 503-638-8047 www.boskydellnatives.com

Cedar Mountain PerennialsClark College Native Plant7875 East Highway 54Center

Classic Nursery & Landscape Co

Timing of Planting

- Timing is unique to our climate
 - Seeding is easiest and most effective during the dormant season
 - Planting should occur during fall or spring
- With irrigation or watering, this window extends
 - Just avoid hot months, ideally



Planting Method

- Dig a hole
 - At least to the depth of the roots, and twice as wide as the container
- Plant crown at soil level
- Back fill (no big rocks)
- Compact lightly
- Create watering basin
- Water in





Fertilization

- Slow Release or Compost
- Apply to soil surface
- Not critical is site has intact top soil





Mulch, Mulch, Mulch

- Reduces weedy competition and reduces soil moisture loss
- 2-3' diameter (donut or tire shape)
- 1-2" depth (less right around plant base)
- Rock or bark/hog fuel
- Stay away from sheet/plastic mulches, which deprive soil of oxygen



Protection from Animals

• Deer

 Important for woody shrubs and tree seedlings in areas with moderate or heavy use



Irrigation

- By Hand
- Installed systems
 - Drip or micro-sprinkler
 - Group plants with similar water needs in the same area / station
 - Monitor for soil moisture every 4-5 days to begin with
- Broadcast irrigation is discouraged except for large, seeded areas





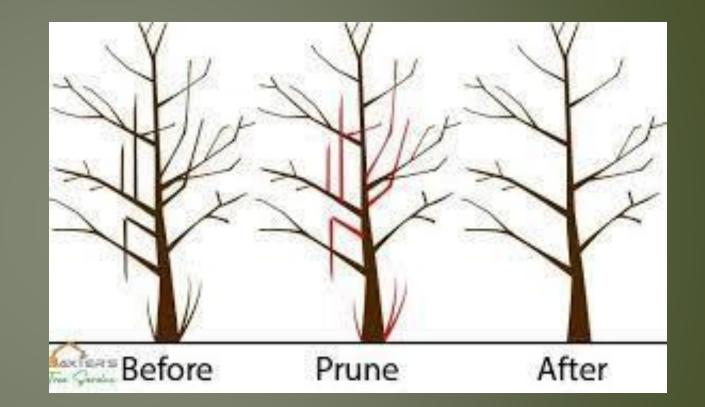
Maintenance

 Monitor soil moisture regularly, particularly during Years 1 and 2, water as little as you can get away with after that



Maintenance

- Monitor soil moisture regularly, particularly during Years 1 and 2, water as little as you can get away with after that
- Prune immediately for 3Ds
 - Dead-Diseased-Damaged
- Prune after the third growing season if needed
 - Native shrubs are very tolerant of pruning
 - Ideally during the dormant season
- Cut back perennials as late in the spring as you can tolerate (or not at all)



Final Questions??

Mel Asher – <u>mel@derbycanyonnatives.com</u> www.derbycanyonnatives.com